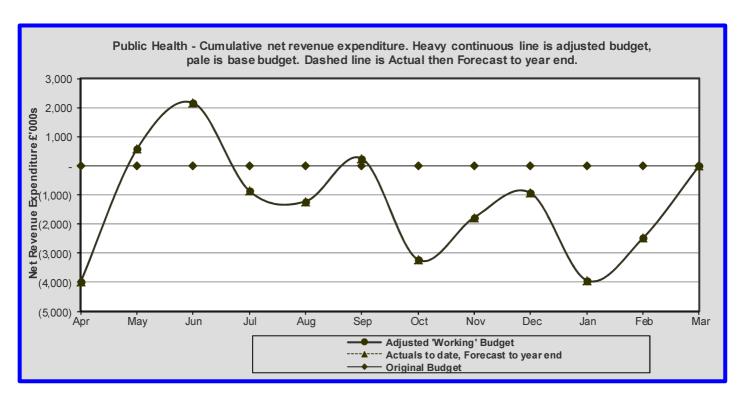
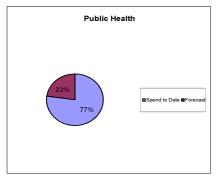
# **Blackpool Council – Public Health**

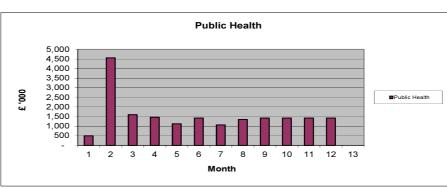
# Revenue summary - budget, actual and forecast:

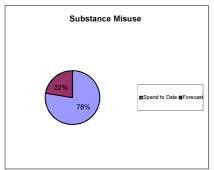
	BUDGET	JDGET EXPENDITURE			VARIANCE	
	2014/15					2013/14
FUNCTIONS OF THE SERVICE	ADJUSTED	EXPENDITURE	PROJECTED	FORECAST	F/CAST FULL	(UNDER)/OVER
	CASH LIMITED	APR - DEC	SPEND	OUTTURN	YEAR VAR.	SPEND B/FWD
	BUDGET				(UNDER) / OVER	
	£000	£000	£000	£000	£000	£000
PUBLIC HEALTH						
NET EXPENDITURE						
MANAGEMENT AND OVERHEADS	1,677	1,204	473	1,677	-	
NHSHEALTH CHECKS-MANDATED	255	65	190	255	-	
CHILDREN (0-19) - NCMP MANDATED	1,195	893	302	1,195	-	
HEALTH PROTECTION - MANDATED	106	15	91	106	-	
TOBACCO CONTROL	723	389	334	723	-	
MENTAL HEALTH AND WELLBEING	611	394	217	611	-	
SEXUAL HEALTH SERVICES - MANDATED	3,010	2,256	754	3,010	-	
FALLS PREVENTION / ACCIDENTS	150	125	25	150	-	
SUBSTANCE MISUSE (DRUGS AND ALCOHOL)	5,019	3,753	1,266	5,019	-	
HEALTHY WEIGHT/WEIGHT MANAGEMENT	364	285	79	364	-	
OTHER PUBLIC HEALTH SERVICES	978	350	628	978	-	
MISCELLANEOUS PUBLIC HEALTH SERVICES	3,858	2,800	1,058	3,858	-	
GRANT	(17,946)	(13,460)	(4,486)	(17,946)	-	
TOTALS	-	(931)	931	-	-	-

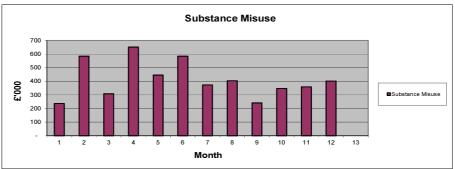
## <u>Directorate revenue summary graph – budget, actual and forecast:</u>

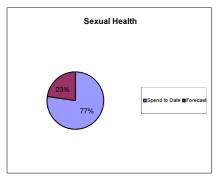


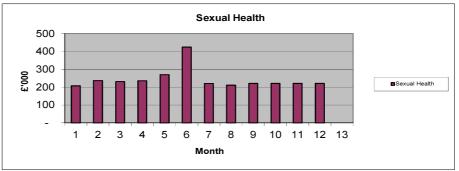












#### Commentary on the key issues:

#### **Directorate Summary – basis**

The Revenue summary on the front page of this appendix lists the latest outturn projection for each individual scheme against their respective, currently approved budget. Forecast outturns are based upon actual financial performance for the first 9 months of 2014/15 together with predictions of performance, anticipated pressures and efficiencies in the remainder of the financial year, all of which have been agreed with the services leads

#### **Public Health Grant**

The Public Health Grant is a central government grant which is ring-fenced until March 2015 after which the grant will be based on a national formula. The allocation for 2014/15 is £17,945,700.

The grant conditions require quarterly financial reporting of spend against a prescribed set of headings and spend of the grant must link explicitly to the Health and Wellbeing Strategy, Public Health Outcomes Framework and Joint Strategic Needs Assessment

#### Payment by Results (PbR)/ Activity-based Commissioning

A number of Public Health schemes payments are linked to activity. The aim of Payment by Results (PbR) is to provide a transparent, rules-based system for payment. It rewards outputs, outcomes and support patient choice and diversity. Payment will be linked to activity. This does, however, raise a number of challenges when determining accurate budgetary spend/forecast spend.

### Summary of the Public Health Directorate financial position

As at the end of December 2014, the Public Health Directorate is forecasting an overall spend of the full grant, £17,945,700, for the financial year to March 2015.

#### Budget Holder - Dr Arif Rajpura, Director of Public Health